

Universida_{de}Vigo

CACTI-CINBIO Building Dra. Olimpia Valencia Rúa Fonte das Abelleiras, s/n 36310 Vigo CACTI Building Av. de Galicia, 2 Polígono San Cibrao, 32900 Ourense




Center for Scientific and Technological Support to Research

The Center for Scientific and Technological Support to Research (CACTI) was created in 1991 as a response to the needs for specialized research resources. This initiative was the first in the region and the pioneer, since then in the incorporation of unique and singular technological offers, not only in the region but also in the country.

Over time, the center has grown in equipment and personnel. The CACTI has two locations: the largest and the widest range of services is located at the Vigo Campus and the other one is located at the Ourense Campus. The highly qualified and specialized technical staff working at the CACTI is responsible for the operation and use of the equipment, as well as to support and assist users.

The great technological potential is available to researchers from the University of Vigo, as well as from other universities, public organizations, companies and entities to provide support for both, basic and applied research, in a wide range of scientific fields. The Center's aim is to contribute to scientific and technological development, improving the quality of life, encouraging economic development, transferring knowledge and cooperating with society.





Structural Determination, Proteomics and Genomics
Nanotechnology and Surface Analysis
Electron Microscopy
Food Safety and Sustainable Development Service (Vigo)
Food Safety and Sustainable Development Service (Ourense)
Remote Sensing
Technical Assistance and Calibration Service, SATYCEL
Mechanical Workshop

Structural Determination, Proteomics and Genomics

Technicians

Manuel Marcos García Sonia Escudero Martínez Berta Covelo Rodríguez Nieves Atanes Blanco Paula Álvarez Chaver Ángel Sebastián Comesaña Calvo

Offer

In this service we perform experiments aimed at finding out the structure of the constituent molecules of the samples provided to us. To achieve this goal, the first necessary information is to know the elemental composition of these molecules.

- Mass spectrometry allows to determine the mass of a molecule with sufficient accuracy. Therefore, the possible combinations of atoms that form the molecule are reduced to a very limited number.
- Single-crystal X-Ray diffraction analysis allows to determine the unambiguous 3D-structure of a crystalline solid forming a single crystal.
- Nuclear magnetic resonance allows to obtain information about how the atoms are bonded and/or their spatial arrangement in samples of amorphous solids, oils or liquids.
- Proteomics studies the structure of the proteins present in a sample. The difference between the proteins that are expressed in a cell in their normal state and those that are expressed in an altered state, gives information about the metabolic pathways that are modified by the alteration. It also helps to design strategies to mitigate or correct this effect.
- Genomics studies the composition and structure of nucleic acids (DNA and RNA) by means of other types of techniques such as: PCR, capillary electrophoresis etc.

Key words

Mass spectrometry, single-cristal X-Ray diffraction analysis, RMN, proteomics and genomics.

Contact

Manuel Marcos García Telephone: +34 986 813 884 E-mail: mmarcos@uvigo.es Center: CACTI-CINBIO / Module 2 Vigo Campus



Nanotechnology and Surface Analysis

Technicians

Carmen Serra Rodríguez Tatiana Padín Gómez Paula Barbazán Martín

Offer

Non-destructive chemical, topographic (low and high resolution), nanomechanical and wettability analysis on surfaces of materials or solid substances of organic or inorganic origin.

- Chemical analysis: elemental and molecular composition, determination of the chemical environment, depth profiling, 2D chemical mapping and 3D chemical reconstruction.
- Topographical analysis: surface metrology, topographical features, roughness quantification, critical dimensions, thicknesses, 3D solid reconstruction, reverse engineering and surface replication.
- Nanomechanical analysis: mechanical properties, hardness, modulus of elasticity and adhesion.
- Wettability analysis: contact angle measurement and surface free energy.

Aplications

Leaves, woods, soils, ashes, polymers (chiral structures in high resolution), industrial plastic parts, metals, semiconductors, RAM, liquid crystals, ceramics, biocompatible materials (stents, implants), shark skin, surface replicas, surgical material, biosensors, nanomaterials (NP, NTC, QD), drug-carrying nanoparticles, pigments, minerals, fabrics, fibers (paper and plastic), industry (packaging, automotive, paints, vinyls, connecting rods, sensors, microcomponents, sandwich panels), among many others.

Key words

Surface analysis, XPS, TOF-SIMS, AFM, STM, profilometry, nanoindentation, contact angle tensiometry.

Contact

Carmen Serra Rodríguez Telephone: +34 986 813 882 E-mail: cserra@uvigo.gal Center: CACTI-CINBIO / Module 3 Vigo Campus





Electron Microscopy

Technicians

Beatriz Rivas Murias María Inés Pazos Garrido Catalina Sueiro López Daniel Carlos Cernadas Fraga

Offer

- Scanning electron microscopy: characterization of biological samples and materials by obtaining images of surface microstructures reaching nanometer resolutions. It is accompanied by elemental microanalysis characterizations.
- Transmission electron microscopy: characterization of biological samples and materials by obtaining images of ultrastructures reaching nanometric resolutions. It is accompanied by elemental microanalysis characterization.
- Fluorescence and confocal microscopy: imaging based on autofluorescence or fluorescence labeling of biological microstructures and materials of interest reaching micrometer resolutions.

Key words

SEM, TEM, fluorescence and confocal.

Contact

10

Beatriz Rivas Murias Telephone: +34 986 812 125 / +34 986 812 110 E-mail: servmemat@uvigo.es / servmebio@uvigo.es Center: CACTI-CINBIO / Module 4 Vigo Campus

Food Safety and Sustainable Development Service (Vigo)

Technicians

Jorge Millos Alfeirán Alberto Acuña Couñago Estefanía López Silva Jesús Estévez Sío Rosa M Lomba Pérez José Gómez Sieiro Vicente Rodríguez López

Offer

The food safety and sustainable development service of Vigo offers a versatile range of analyses, among which we can include elemental, isotopic, molecular and physical quantitative and/or qualitative determinations in different matrices (chemical, biological and geological)... It is equipped with instrumental techniques divided into the following coordinated units that allow the requested compositional determination.

- Materials characterization unit: XRD, FTIR, Raman, Coulter, TGA, DSC.
- Elemental and isotopic analysis unit: AE-CHNS, AE-CN, AE-IRMS, HS-IRMS, TOC/TN.
- Chromatography unit: GC-MS, GC-FID, HPLC-DAD/F/ IR, HPLC-Ms/Ms.



- CRDS.

Radiochemical techniques unit: CCL, CCS, beta and gamma isotope manipulation cabinets.

Key words

Contact

Vigo Campus



Elemental and isotopic atomic spectrometry unit: FAAS, ETAAS, HV-AAS, ICP-OES, Q-ICPMs, MC-ICPMs, TOF-

Nutrient analysis unit: CI,FIAS-color, colorimetry and other parameters.

Isotopic analysis unit: AE-IRMS, HS-IRMS, MC-ICP-MS,

X-Ray spectrometry unit: WDXRF.

Core analysis unit: ITRAX (XRF and others), MSCL (density, P-wave, color and others).

ICP-OES, ICPMs, DRX, FTIR, Raman, HPLC, GC, WDXRF, ITRAX, MSCL, CCL y CCS.

Jorge Millos Alfeirán Telephone: +34 986 812 238 E-mail: jmillos@uvigo.es Center: CACTI-CINBIO / Modules 5-6



Food Safety and Sustainable Development Service (Ourense)

Technicians

Cristina Pérez Novo Sandra Gil Casal

Offer

Surface analysis (BET): provides surface area data and porosity measurements on a wide range of materials (pharmaceuticals, ceramics, cements, soils, zeolites, paints and coatings, catalysts, medical implants, electronics, cosmetics, etc).

Key words

Contact

Cristina Pérez Novo Center: CACTI **Ourense Campus**

- Chromatography: separation, identification and determination of chemical and biochemical compounds.
- GC-MS: analysis of drugs, pesticides, pharmaceuticals, volatile organic compounds, fatty acid methyl esters...
- Ion chromatography -
- Amperometric detector: monosaccharides, polysaccharides, aminoglycosides, antibiotics, sialic acids, etc.
- Conductivity detector: anion analysis in drinking water, mineral water, beverages, etc.
- Elemental analysis: determination of C, H, N and S content in solids and non-volatile viscous liquids.
- ICP-MS spectrometry: most of the elements and isotopes of the periodic table can be detected at very low levels. Quality control, toxicological analysis, characterization of raw materials ...
- Atomic spectroscopy (MP-AES): quantification of more than 60 metallic elements in liquid and solid samples at macro and trace levels. Quality control, environmental, agriculture and food ...
- Mass spectrometry unit TOFF: academic and biopharmaceutical studies, relative and absolute quantification of any type of molecule, multiresidue analysis, pharmaceutical industry...

BET, gas chromatography, ion chromatography, elemental analysis, ICP-MS, MP-AES and mass spectrometry-TOF.

Telephone: +34 988 387 414 E-mail: cperezn@uvigo.es

Remote Sensing

Technician

Ramiro Álvarez Clavero

Offer

- Creation of orthophotos and 3D terrain models.
- Thermographic inspection and reporting.
- DGPS, LIDAR and hyperspectral surveying and mapping.
- Unmanned aircraft flights.
- Training.
- Generation of digital terrain models and orthomosaics from drone flights.
- Algorithm generation, digital image processing and classification (satellite, airborne and UAS).

Aplications


Photogrammetry, aerial photography, filming and surveys, satellite remote sensing, near object remote sensing, topography, cartography, thermographic surveys, R&D, location, navigation, tracking, weather, climatology, microclimatology, localized weather forecasting, environmental monitoring, agronomy, hydrology, forestry studies, parks and gardens, wind energy, industry and mining, solar energy.

Key words

Ortophotos, 3D models, DGPS, LIDAR, hyperspectral, drones and training.

Contact

Ramiro Álvarez Clavero Telephone: +34 986 818 632 E-mail: ramiro@uvigo.es Center: CACTI-CINBIO / Module 7 Vigo Campus



Technical Assistance and Calibration Service, SATYCEL

Technicians

Fernando González Muiños Marcos Troncoso Pontes

Offer


- Calibration and repair of fixed and variable volume pipettes from 1µl to 10 ml.
- Calibration and repair of precision and analytical balances.
- Development of systems and automation of tools for laboratory use.
- Repair of electronic equipment, covering a wide range of equipment in both scientific and technological fields. -
- Cleaning, repair and adjustment of magnifying glasses and microscopes.
- Repair of vacuum equipment. -
- Verification of spectrophotometers. -
- Temperature control in baths, ovens, autoclaves, etc. -
- Temperature and humidity control in chambers. -

Key words

Calibration, repair, automation and verification.

Contact

Marcos Troncoso Pontes Telephone: +34 647 343 149 E-mail: satycel@uvigo.es Center: CACTI-CINBIO / Module 7 Vigo Campus





Mechanical Workshop

Technicians

Antonio Souto Casas Damián Pino Rodríguez

Offer

- Design and manufacture of parts, prototypes and projects related to research:
 - Fluid conduction elements. -
 - Vacuum parts. -
 - Antenna supports. -
 - Calorimeters.
 - Marine research equipment.
 - Corrosion reactors.
 - Immobilizers and traps.
 - CNC machining of parts for the aerospace sector. -
 - Design and construction of custom welded metal structures:
 - Laboratory tables.
 - Storage cabinets.
 - Shelves. ٠
 - Welding of parts for subsequent re-machining.
- Repair, adaptation and maintenance of laboratory equipment such as repair of motor shafts or manufacture of obsolete parts for old equipment.
- Test specimens according to the standards. Such as resilience, traction, fatigue...
- 3D printing of algae, foraminifera, phytoplankton, boxes, test tools, prototypes...

Key words

Contact

Antonio Souto Casas Vigo Campus

Design, manufacture, repair, adaptation and maintenance.

Telephone: +34 986 812 241 E-mail: tallerdemecanizado@uvigo.es Center: CACTI-CINBIO / Module 7





cactiweb.webs.uvigo.es Tel. +34 986 812 118

Universida_{de}Vigo

CACTI-CINBIO Building Dra. Olimpia Valencia Rúa Fonte das Abelleiras, s/n 36310 Vigo CACTI Building Av. de Galicia, 2 Polígono San Cibrao, 32900 Ourense